

AGENDA SUPPLEMENT

Health and Wellbeing Board

To: Councillors Runciman (Chair), Craghill, Cuthbertson and Looker. Dr Nigel Wells (Vice Chair) – Chair, NHS Vale of York Clinical Commissioning Group

> Dr Emma Broughton – Chair of the York Health and Care Collaborative & a PCN Clinical Director

Sharon Sholtz – Director of Public Health, City of York Council

Amanda Hatton – Corporate Director of People, City of York Council

Lisa Winward – Chief Constable, North Yorkshire Police Alison Semmence – Chief Executive, York CVS

Sian Balsom – Manager, Healthwatch York

Shaun Jones – Deputy Locality Director, NHS England and Improvement

Naomi Lonergan – Director of Operations, North Yorkshire & York – Tees, Esk & Wear Valleys NHS Foundation Trust

Simon Morritt – Chief Executive, York Teaching Hospitals NHS Foundation Trust

Stephanie Porter – Director for Primary Care, NHS Vale of York Clinical Commissioning Group

Mike Padgham – Chair, Independent Care Group

Date: Wednesday, 15 September 2021

Time: 4.30 pm

Venue: Remote Meeting

The Agenda for the above meeting was published on **Tuesday 7 September 2021.** The attached additional documents are now available for the following agenda item:

6. Current Situation re: Covid-19 and Covid (Pages 1 - 8) Recovery

The Director of Public Health will give a presentation on the current situation in relation to Covid-19 including recovery plans. This item will be in presentation format to ensure that the most up to date information can be presented to the Health and Wellbeing Board.

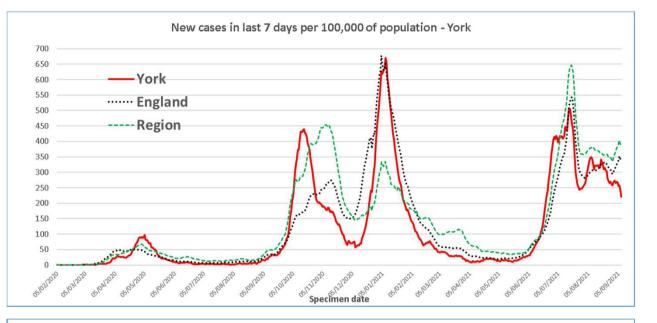
This agenda supplement was published on **Tuesday 28** September 2021.

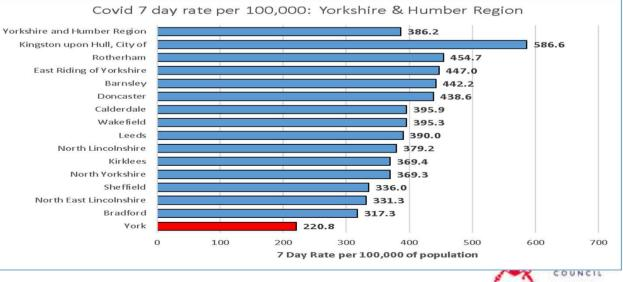
Health and Wellbeing Board Covid-19 Update 14.09.21



7 Day Incidence rates per 100,000

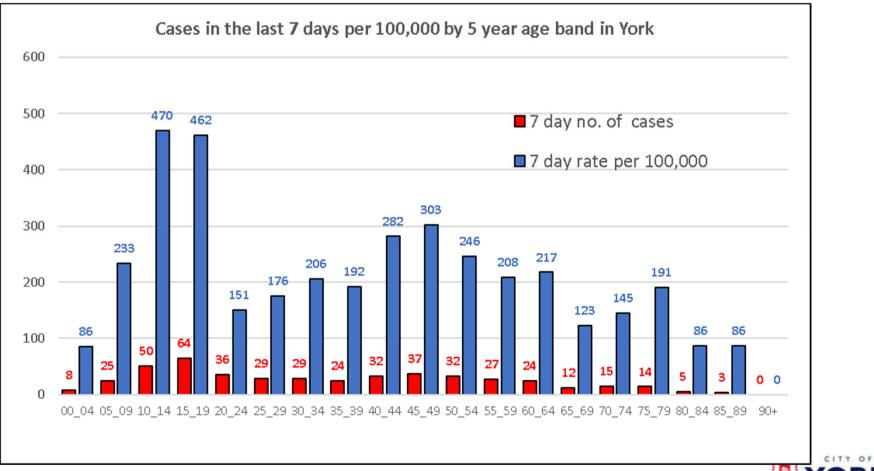
The provisional rate of new Covid cases per 100,000 of population for the period 5.9.21 to 11.9.21 in York is **202.8** (428 cases). (Using data published on Gov.uk on 13.9.21). The latest official "validated" rate of new Covid cases per 100,000 of population for the period 2.9.21 to 8.9.21 in York was 220.8 (466 cases). The national and regional averages at this date were 332.2 and 386.2 respectively (using data published on Gov.uk on 13.9.21). The chart showing the data up to the Specimen date of 8.9.21 is shown below:





Rates by Age Band

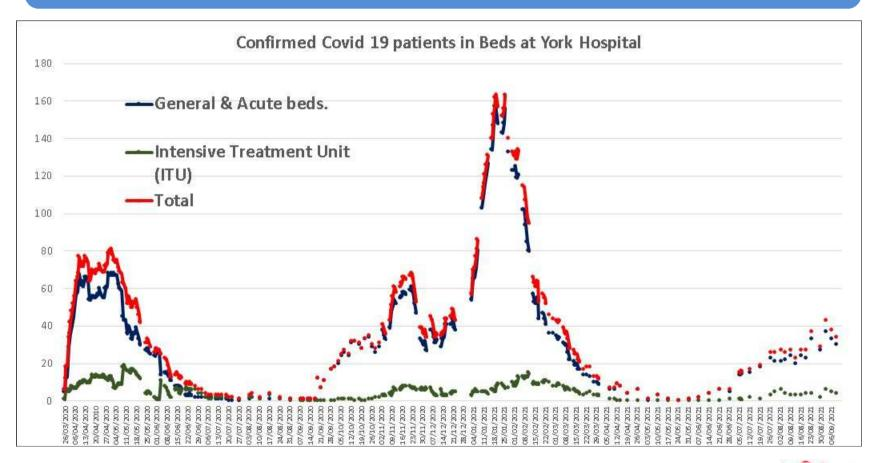
Case rates are currently highest in the following age ranges: 10-14 (470 per 100,000); 15-19 (462) and 45-49 (303).





Covid Patients in York Hospital

As at 10.9.21 there were **30** people with Covid in a General / Acute bed and **4** in ITU.

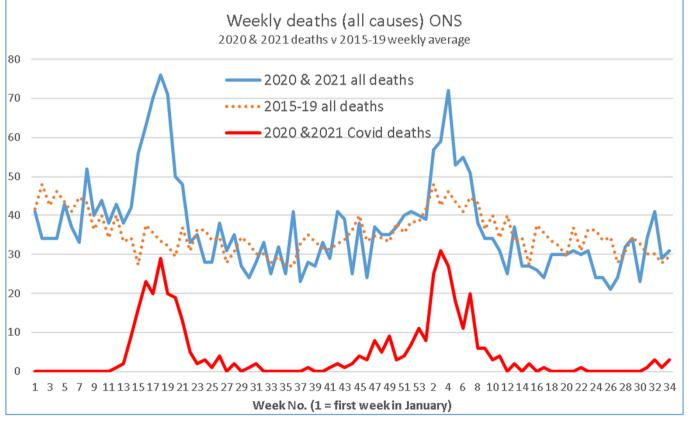


Produced by the Business Intelligence Hub



Covid Deaths and Excess Deaths - ONS

In the most recent period (Week 34: 21.8.21 to 27.8.21) **3** Covid-19 deaths were recorded as having occurred for CYC residents. There have been eight recorded covid deaths of CYC residents between Week 31 and Week 34. There have been **130** 'excess deaths' in York since the start of the 2020 (using the 2015-2019 weekly average number of deaths as the comparator)





Produced by the Business Intelligence Hub

Care Homes and Schools

Cases in Residential Care Settings

As at 26.8.21 there were **6** care homes in the CYC area with confirmed Covid-19 infection (at least 1 case of either a staff member or resident).

The latest 'outbreak' (2+ cases of either a staff member or resident) in a residential care setting in York were reported by PHE on **8.9.21** (1 home).

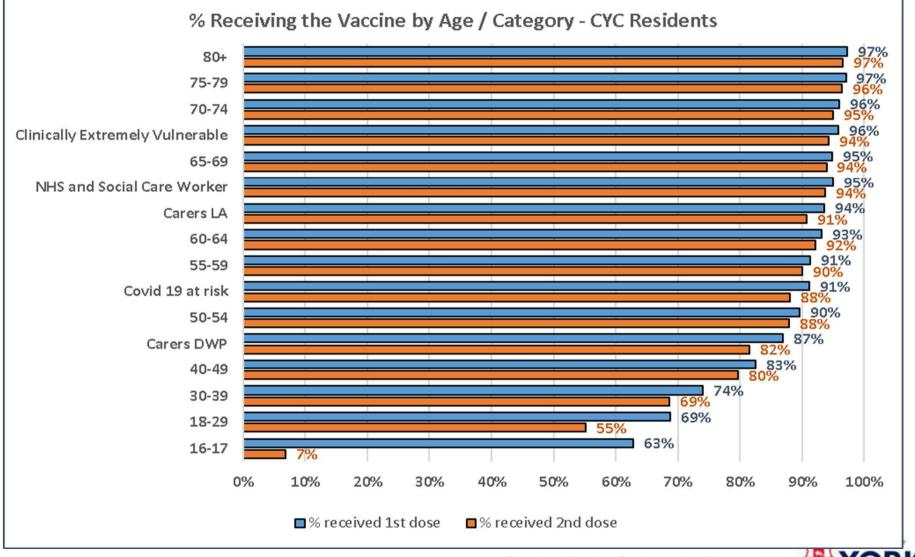
Cases amongst School Aged Children

In the 7 days up to 13.9.21 there were **127** children of primary or secondary school age who tested positive across 36 schools.

(The time period relates to the dates when the positive cases were uploaded onto the local database from the DPH line listing rather then test specimen date).



Vaccinations – By Age / Category



Contact Tracing - % of Cases Completed

The cumulative % of cases uploaded to NHS Test and Trace who have been completed (contacted) by the local team is shown in the chart below.

